



Image may differ from product. See technical specification for details.

# **7202 BEGAP**

### Single row angular contact ball bearing

These single row angular contact ball bearings can accommodate radial and axial loads acting simultaneously, where the axial load acts in one direction only. They can operate at high speeds and, depending on the variant, even very high speeds. They are more suitable than deep groove ball bearings for supporting large axial forces acting in one direction.

- High-speed capability
- Accommodate relatively high radial loads and large unilateral axial loads

# Overview

## **Dimensions**

Bore diameter	15 mm
Outside diameter	35 mm
Width	11 mm
Contact angle	40 °

## Performance

Basic dynamic load rating	8.8 kN
Basic static load rating	4.65 kN
Reference speed	24 000 r/min
Limiting speed	26 000 r/min
SKF performance class	SKF Explorer

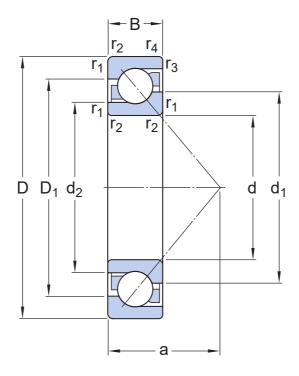
# **Properties**

Contact type	Normal contact (two-point contact)
Number of rows	1
Locating feature, bearing outer ring	None
Ring type	One-piece inner and outer rings
Cage	Non-metallic
Matched arrangement	No
Universal matching bearing	Yes
Axial internal clearance	Not applicable
Matched condition (axial clearance/ preload)	Light preload
Tolerance class	Class P6 (P6)
Material, bearing	Bearing steel
Coating	Without
Sealing	Without
Lubricant	None
Relubrication feature	Without

# Logistics

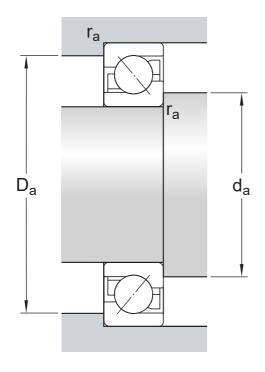
Product net weight	0.0436 kg
eClass code	23-05-08-03
UNSPSC code	31171531

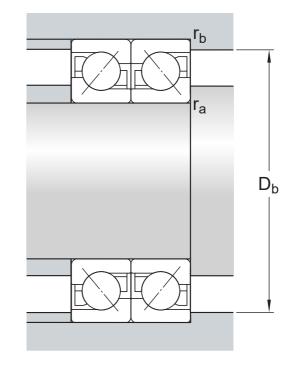
# **Technical specification**



# Dimensions

d	15 mm	Bore diameter
D	35 mm	Outside diameter
В	11 mm	Width
$d_1$	≈ 23 mm	Shoulder diameter of inner ring (large side face)
d <sub>2</sub>	≈ 18.93 mm	Shoulder diameter of inner ring (small side face)
$D_1$	≈ 27.25 mm	Shoulder diameter of outer ring (large side face)
a	16 mm	Distance side face to pressure point
r <sub>1,2</sub>	min. 0.6 mm	Chamfer dimension
Г3,4	min. 0.3 mm	Chamfer dimension





# Abutment dimensions

da	min. 19.2 mm	Diameter of shaft abutment
Da	max. 30.8 mm	Abutment diameter housing
D <sub>b</sub>	max. 32.6 mm	Diameter of housing abutment
ra	max. 0.6 mm	Radius of fillet
r <sub>b</sub>	max. 0.3 mm	Radius of fillet

## Calculation data

SKF performance class		SKF Explorer
Basic dynamic load rating	С	8.8 kN
Basic static load rating	C <sub>0</sub>	4.65 kN
Fatigue load limit	Pu	0.196 kN
Reference speed		24 000 r/min
Limiting speed		26 000 r/min
Minimum axial load factor	A	3.83E-4
Minimum radial load factor	k <sub>r</sub>	0.095
Limiting value	е	1.14

Calculation factor (single, tandem)	X	0.35
Calculation factor (single, tandem)	Y <sub>0</sub>	0.26
Calculation factor (single, tandem)	Y <sub>2</sub>	0.57

### BEARING PAIR ARRANGED BACK-TO-BACK OR FACE-TO-FACE

Calculation factor (back-to-back, face-to-face)	X	0.57
Calculation factor (back-to-back, face-to-face)	Y <sub>0</sub>	0.52
Calculation factor (back-to-back, face-to-face)	$Y_1$	0.55
Calculation factor (back-to-back, face-to-face)	Y <sub>2</sub>	0.93

### Tolerances and clearances

### GENERAL BEARING SPECIFICATIONS

- Tolerances: Normal (metric), P6, P5, Normal (inch)
- Internal clearance: CA+CB+CC, G
- Preload: GA+GB+GC

### **BEARING INTERFACES**

- Seat tolerances for standard conditions
- Tolerances and resultant fit

## **More Information**

#### **Engineering** Tools Product details information SKF Product select Designs and variants Principles of rolling bearing selection General bearing specifications SimPro Quick General bearing knowledge Loads Bearing Frequency Calculator Bearing selection process Temperature limits LubeSelect for SKF greases Bearing interfaces Permissible speed Heater selection tool Seat tolerances for standard Design considerations SKF mounting and dismounting conditions instructions Designation system Selecting internal clearance or preload Lubrication Sealing, mounting and dismounting Bearing failure and how to prevent it



## Terms of use

By accessing and using this website / app owned and published by AB SKF (publ.) ( $556007-3495 \cdot Gothenburg$ ) ("SKF"), you agree to the following terms and conditions:

#### Warranty Disclaimer and Limitation of Liability

Although every care has been taken to assure the accuracy of the information on this website / app, SKF provides this information "AS IS" and DISCLAIMS ALL WARRANTIES, EXPRESS OR IMPLIED, INCLUDING, BUT NOT LIMITED TO, IMPLIED WARRANTIES OF MERCHANTABILITY AND FITNESS FOR A PARTICULAR PURPOSE. You acknowledge that your use of this website / app is at your sole risk, that you assume full responsibility for all costs associated with use of this website / app, and that SKF shall not be liable for any direct, incidental, consequential, or indirect damages of any kind arising out of your access to, or use of the information or software made available on this website / app.

Any warranties and representations in this website / app for SKF products or services that you purchase or use will be subject to the agreed upon terms and conditions in the contract for such product or service.

Further, for non-SKF websites / apps that are referenced in our website / app or where a hyperlink appears, SKF makes no warranties concerning the accuracy or reliability of the information in these websites / apps and assumes no responsibility for material created or published by third parties contained therein. In addition, SKF does not warrant that this website / app or these other linked websites / apps are free from viruses or other harmful elements.

#### **Third Party Services**

When viewing YouTube content via the SKF website(s) (i.e. using YouTube API Services), you agree to be bound by the YouTube Terms of Service.

#### Copyright

Copyright in this website / app copyright of the information and software made available on this website / app rest with SKF or its licensors. All rights are reserved. All licensed material will reference the licensor that has granted SKF the right to use the material. The information and software made available on this website / app may not be reproduced, duplicated, copied, transferred, distributed, stored, modified, downloaded or otherwise exploited for any commercial use without the prior written approval of SKF. However, it may be reproduced, stored and downloaded for use by individuals without prior written approval of SKF. Under no circumstances may this information or software be supplied to third parties.

This website /app includes certain images used under license from Shutterstock, Inc.

#### Trademarks and Patents

All trademarks, brand names, and corporate logos displayed on the website / app are the property of SKF or its licensors, and may not be used in any way without prior written approval by SKF. All licensed trademarks published on this website / app reference the licensor that has granted SKF the right to use the trademark. Access to this website / app does not grant to the user any license under any patents owned by or licensed to SKF.

#### Changes

 $\ensuremath{\mathsf{SKF}}$  reserves the right to make changes or additions to this website / app at any time.