



Overview

7330 BGAM

Single row angular contact ball bearing

These single row angular contact ball bearings can accommodate radial and axial loads acting simultaneously, where the axial load acts in one direction only. They can operate at high speeds and, depending on the variant, even very high speeds. They are more suitable than deep groove ball bearings for supporting large axial forces acting in one direction.

- High-speed capability
- Accommodate relatively high radial loads and large unilateral axial loads

Dimensions

Bore diameter	150 mm
Outside diameter	320 mm
Width	65 mm
Contact angle	40 °

Performance

Basic dynamic load rating	332 kN
Basic static load rating	390 kN
Reference speed	2 400 r/min
Limiting speed	2 800 r/min

Properties

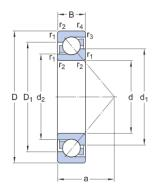
Contact type	Normal contact (two-point contact)
Number of rows	1
Locating feature, bearing outer ring	None
Ring type	One-piece inner and outer rings
Cage	Machined brass
Matched arrangement	No
Universal matching bearing	Yes
Axial internal clearance	Not applicable
Matched condition (axial clearance/ preload)	Axial clearance CB
Tolerance class	Class P6 (P6)
Material, bearing	Bearing steel
Coating	Without



Sealing	Without
Lubricant	None
Relubrication feature	Without

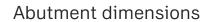


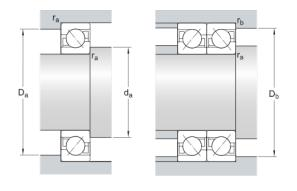
Technical Specification



Dimensions

d	150 mm	Bore diameter
D	320 mm	Outside diameter
В	65 mm	Width
d ₁	≈ 216.1 mm	Shoulder diameter of inner ring (large side face)
d ₂	≈ 183.85 mm	Shoulder diameter of inner ring (small side face)
D_1	≈ 258.65 mm	Shoulder diameter of outer ring (large side face)
а	131 mm	Distance side face to pressure point
r _{1,2}	min. 4 mm	Chamfer dimension
r _{3,4}	min. 1.5 mm	Chamfer dimension





d _a min. 167 mm	Diameter of shaft abutment
D _a max. 303 mm	Abutment diameter housing
D _b max. 311 mm	Diameter of housing abutment
r _a max. 3 mm	Radius of fillet
r _b max. 1.5 mm	Radius of fillet

Calculation data

Basic dynamic load rating	C	332 kN
Basic static load rating	C_0	390 kN
Fatigue load limit	P_{u}	10.8 kN
Reference speed		2 400 r/min



Limiting speed			2 800 r/min
Minimum axial load factor	Α		2.74
Minimum radial load factor	k _r		0.09
Limiting value	е		1.14
Single bearing or bearing pair arranged in tandem			
Calculation factor (single, tandem)		Χ	0.35
Calculation factor (single, tandem)		Y_0	0.26
Calculation factor (single, tandem)		Y ₂	0.57
Bearing pair arranged back-to-back or face-to-face			
Calculation factor (back-to-back, face-to-face)		Χ	0.57
Calculation factor (back-to-back, face-to-face)		Y_0	0.52
Calculation factor (back-to-back, face-to-face)		Y_1	0.55
Calculation factor (back-to-back, face-to-face)		Y_2	0.93
Mass			
Mass			26 kg



Terms and conditions

By accessing and using this website / app owned and published by AB SKF (publ.) $(556007-3495 \cdot Gothenburg)$ ("SKF"), you agree to the following terms and conditions:

Warranty Disclaimer and Limitation of Liability

Although every care has been taken to assure the accuracy of the information on this website / app, SKF provides this information "AS IS" and DISCLAIMS ALL WARRANTIES, EXPRESS OR IMPLIED, INCLUDING, BUT NOT LIMITED TO, IMPLIED WARRANTIES OF MERCHANTABILITY AND FITNESS FOR A PARTICULAR PURPOSE. You acknowledge that your use of this website / app is at your sole risk, that you assume full responsibility for all costs associated with use of this website / app, and that SKF shall not be liable for any direct, incidental, consequential, or indirect damages of any kind arising out of your access to, or use of the information or software made available on this website / app. Any warranties and representations in this website / app for SKF products or services that you purchase or use will be subject to the agreed upon terms and conditions in the contract for such product or service. Further, for non-SKF websites / apps that are referenced in our website / app or where a hyperlink appears, SKF makes no warranties concerning the accuracy or reliability of the information in these websites / apps and assumes no responsibility for material created or published by third parties contained therein. In addition, SKF does not warrant that this website / app or these other linked websites / apps are free from viruses or other harmful elements.

Third Party Services

When viewing YouTube content via the SKF website(s) (i.e. using YouTube API Services), you agree to be bound by the YouTube Terms of Service.

Copyright

Copyright in this website / app copyright of the information and software made available on this website / app rest with SKF or its licensors. All rights are reserved. All licensed material will reference the licensor that has granted SKF the right to use the material. The information and software made available on this website / app may not be reproduced, duplicated, copied, transferred, distributed, stored, modified, downloaded or otherwise exploited for any commercial use without the prior written approval of SKF. However, it may be reproduced, stored and downloaded for use by individuals without prior written approval of SKF. Under no circumstances may this information or software be supplied to third parties.

This website /app includes certain images used under license from Shutterstock, Inc.

Trademarks and Patents

All trademarks, brand names, and corporate logos displayed on the website / app are the property of SKF or its licensors, and may not be used in any way without prior written approval by SKF. All licensed trademarks published on this website / app reference the licensor that has granted SKF the right to use the trademark. Access to this website / app does not grant to the user any license under any patents owned by or licensed to SKF.

Changes

SKF reserves the right to make changes or additions to this website / app at any time.